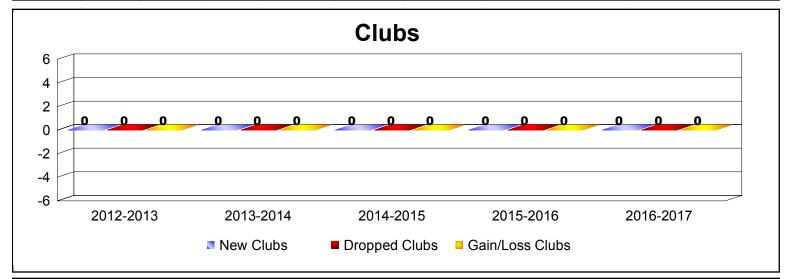
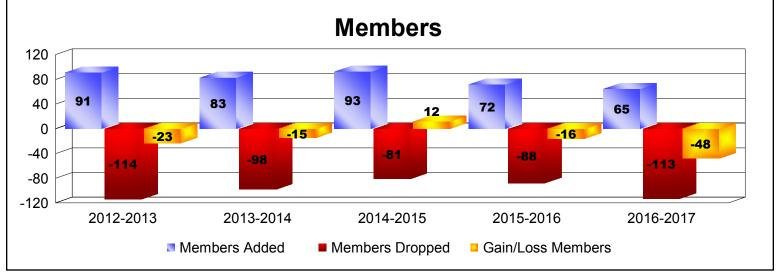
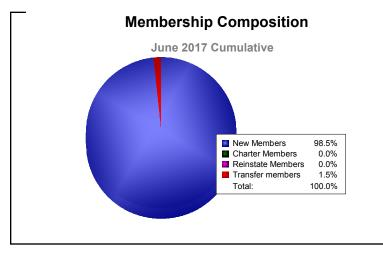
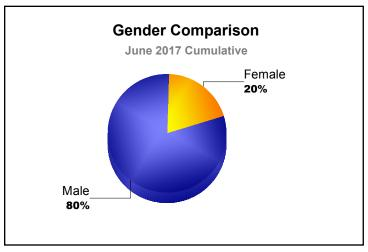
District 101SM As of June 2017 Cumulative

Year	New Clubs	Dropped Clubs	Gain/ Loss Clubs	New Members	Charter Members	Reinstate Members	Transfer Members	Total Member Added	Total Members Dropped	Gain/ Loss Members
2012-2013	0	0	0	82	0	2	7	91	-114	-23
2013-2014	0	0	0	71	0	3	9	83	-98	-15
2014-2015	0	0	0	88	0	1	4	93	-81	12
2015-2016	0	0	0	71	0	0	1	72	-88	-16
2016-2017	0	0	0	64	0	0	1	65	-113	-48
Average	0	0	0	75	0	1	4	81	-99	-18









MBR0065 Page 1 of 1 7/21/2017 12:49:15PM